The Texas Civic Health Index

"FOSTER THE PEOPLE: EXPLORING THE TEXAS CIVIC HEALTH INDEX" FRIDAY, MARCH 28, 2014



Annette Strauss Institute for Civic Life

- An Organized Research Unit within the College of Communication at UT-Austin.
- Mission: To understand and overcome obstacles to civic engagement.
 - ▶ 5 educational programs for middle-, high-school, and college-aged youth.
 - ▶ 3 outreach programs to encourage voter registration and public dialogue.
 - Major research projects include the TX Civic Health Index

Goal of the Civic Health Index

Overcoming the obstacle of awareness:

"To educate Americans about our civic life and to motivate citizens, leaders and policymakers to strengthen it."

- National Conference on Citizenship

What Does it Take to Have a Healthy Democracy?



political participation



civic involvement



social connectedness

Why call it "civic health"?





a Snapshot of Everyday Voices on Civic Life





Is Texas
living with an
undiagnosed crisis
of civic health?

Three Questions

- 1. What story is this graph telling you?
- 2. What are the opportunities and/or obstacles for engagement?
- 3. What can be done?

Chart A

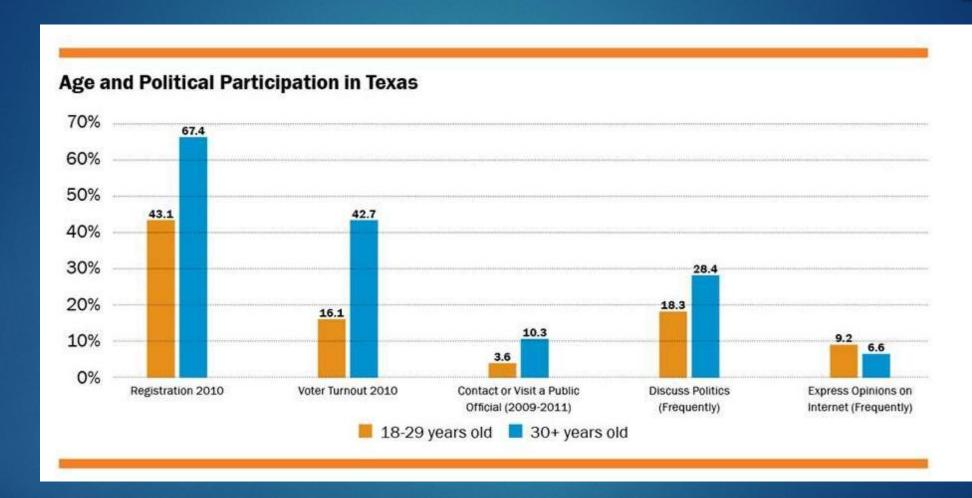
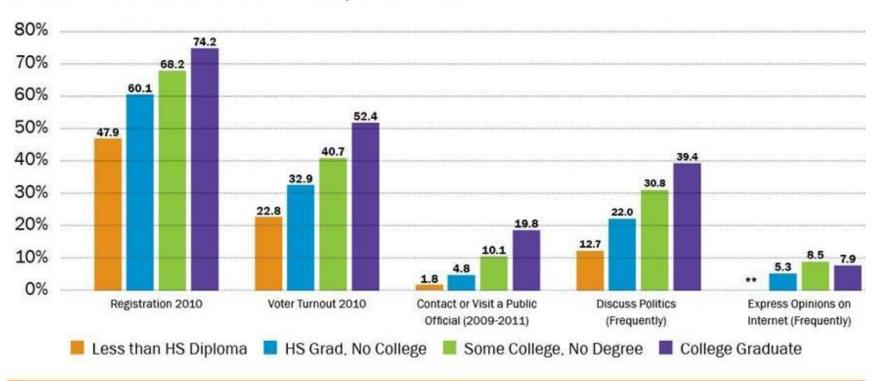


Chart B

Education Levels and Political Participation in Texas



Texas Ranking on Political Participation

Indicator	Percent	Ranking among 51 states
Voter registration (2010)	61.6	42 nd
Voting (2010)	36.4	51 st
Contacted or visited a public official	8.9	49 th
Talk about politics with friends and family frequently	26.0	44 th

Mhàs

- Non-competitive elections
- Inconvenience
- Shrinking/changing media coverage

Chart C

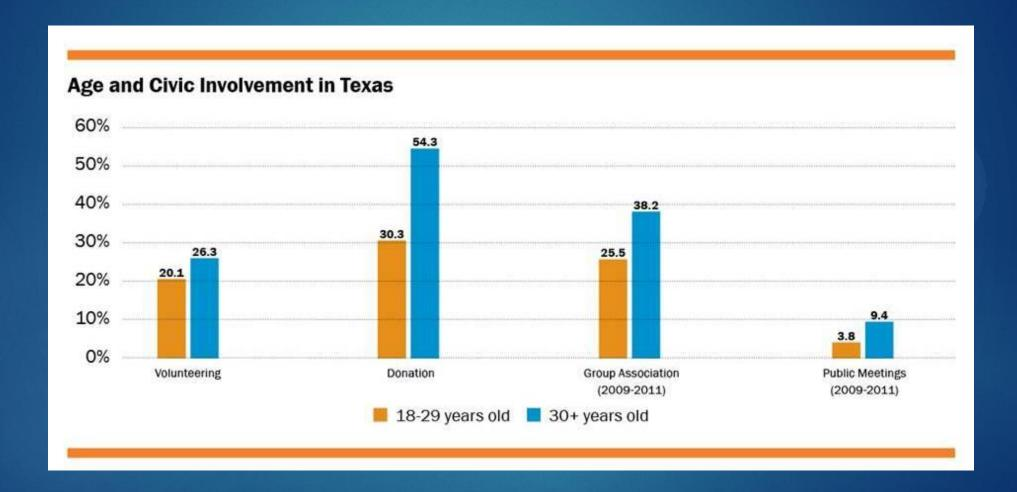
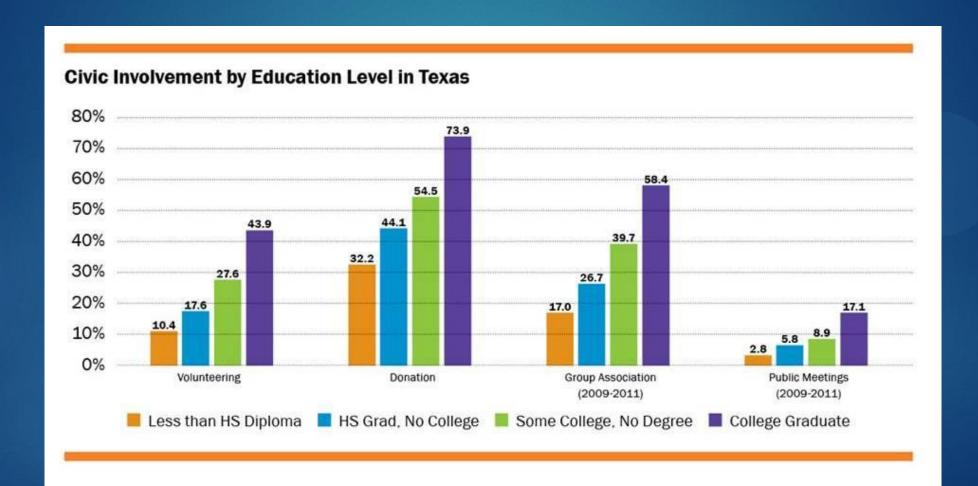


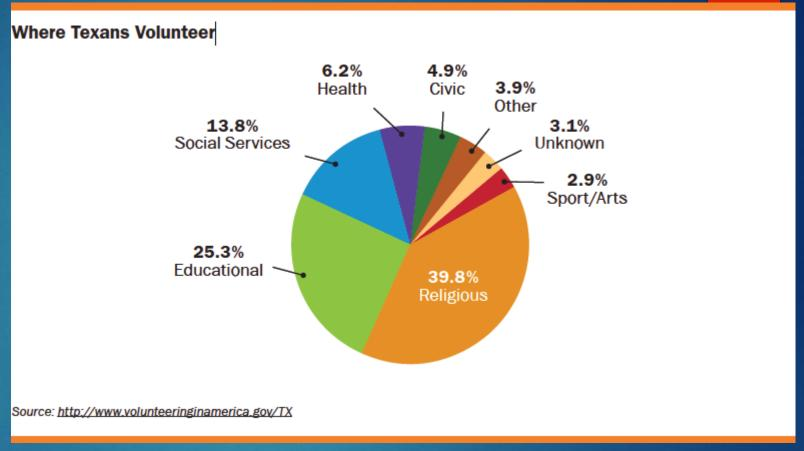
Chart D



Texas Ranking on Civic Involvement

Indicator	Percent	Ranking among 51 states
Volunteering	24.7	42 nd
Charitable giving	47.3	43 rd
Belong to one or more groups	38.3	37 th
Leadership role in an organization	9.2	39 th

38% of Texans say they belong to a community group such as a religious or sports organization.



That makes Texas 37th in the nation for group involvement.

Chart E

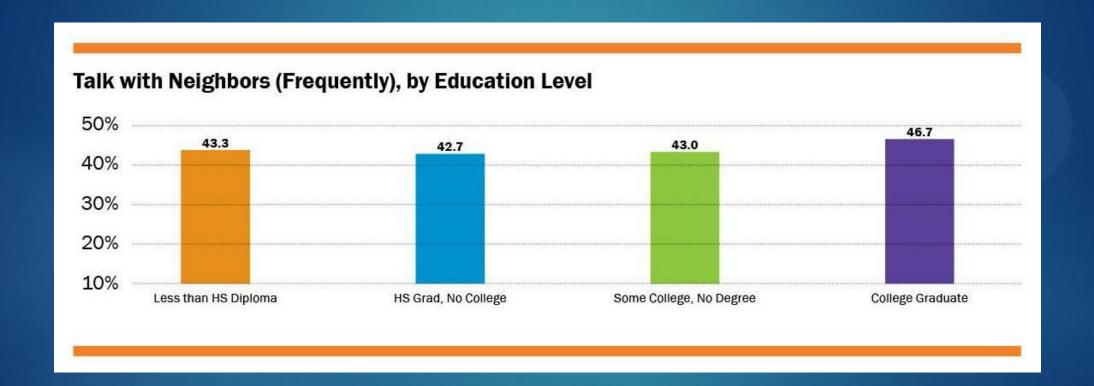
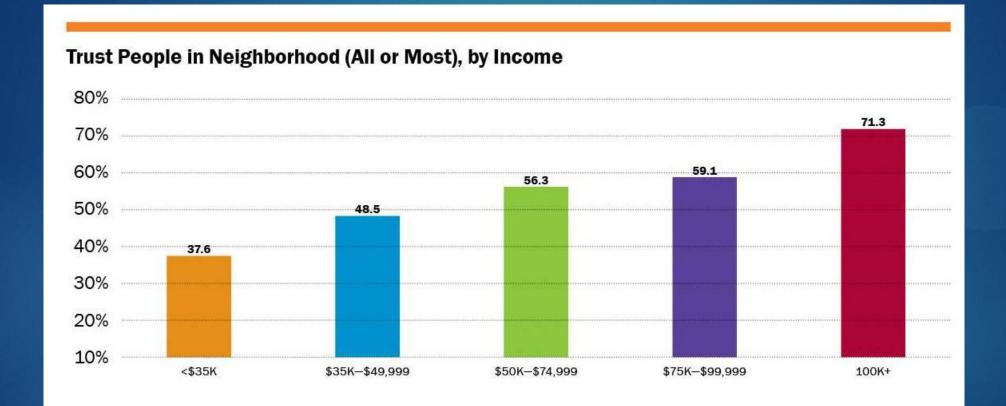


Chart E




One bright spot is that Texas is filled with helpful neighbors.



Texas ranks 16th in the nation in the number of people who regularly exchange favors with their neighbors

...yet Texans are also relatively distrustful of their neighbors...



Resources

- Full Report Free Online @ www.txcivichealth.org
- Infographic
- "Snapshot of Everyday Voices" videos
- Civic Life Graphics download and share online.
- High School Classroom Lesson Plans
- www.VolunteeringInAmerica.gov



What's next

- Share the report
- Help us identify stories of obstacles and successes within civic life
- Help members get savvy about candidate and issues
 - Project Vote Smart's "VoteEasy" Guide www.votesmart.org/voteeasy
- Connect with the Institute and our resources
 - New Politics Forum
 - Executive Communication Training
 - Office of Survey Research

Let's all be 24/7 citizens!

